DRAFT

STUDENT REGISTRATION INSTRUCTIONS

NEW STUDENT: REGISTRATION PROCEDURE 2006/2007

1. Using your preferred browser, open <u>http://uniben.waeup.org</u>.

Anonymous User	
Staff Login Student Login Q View PUME Results	Welcome to the Student Registration Portal of the University of Benin, Nigeria
of Check Admission	This is the frontpage of Uniben's Student Registration Portal (SRP) which is part of the West African e-University Project. For further information see waeup.org.
	Fresh Students, who register for the first time, proceed to the respective application entrance page (UME, DE or Local Programmes). Later they can login to check their admission status and to proceed with the admission and clearance process.
	Returning Students can login to check the course results of the previous session, to register courses for the current session, to pay their school fees and to book accommodation.
	This site is best seen in Firefox browser.
	Copyright WAeUP Group 2006

- 2. On the left pane of the welcome page, click "View PUME Results".
- 3. Enter your JAMB Registration Number in the space provided.

Anonymous User	
 Staff Login Student Login View PUME Results Check Admission 	Display Your Post University Matriculation Examination Results! JAMB Registration Number: 69333629AJ Search
	Copyright WAeUP Group 2006

4. Your result will be displayed.

Anonymous User			
rr≫ Staff Login rr≫ Student Login Q. View PUME Results	PUME Results of Pete	er Johnbull	PUME Result Slip
🦪 Check Admission	Student ID: JAMB Registration Number: Student's Name:	M187921 69333629AJ Peter Johnbull	
	Sex: Email Address: Mobile Phone No:	M	
	PUME General Score: PUME English Score: PUME Total Score:	44.0 46.0 90.0	
			Copyright WAeUP Group 2006

- 5. Print your PUME Result Slip.
- 6. If you have passed, you are requested to buy an Application Scratch Card at a designated center and proceed to checking your admission status.
- 7. Click "Check Admission" at <u>http://uniben.waeup.org</u>.

8. Enter your JAMB Registration Number and your APP Access Code: Enter the batch number first and then your 10-digit PIN. Please provide also your active email address.

Staff Login Student Login View PUME Results Check Admission	Check Your Admission Status! JAMB Registration Number: 69333629AJ Access Code: APP-1 9621459704 Email Address: my_email@address.ng Check
	Instructions :

9. Click "Check".

			Home	My Study	My Accommodation	Prospectus	Support
Peter Johnbull							
🔤 Log out	 Up one level 					Admi	ssion Slip
Registration Status Admission started Admission requested	This is to inform you t of Benin as follows:	hat you have be	en pi	rovision	ally admitted i	nto Unive	rsity
PUME passed Admitted Objection raised Clearance started Clearance requested Cleared Admission deferred	Student ID: JAMB Registration Number: Student's Name: Sex: Email Address: Mobile Phone No:	M187921 69333629AJ Peter Johnbull M my_email@address.t	ng				
Admission delened	Your Study Course: Certificate: Certificate ID: Faculty Department Raise an Objection	BACHELOR OF SCIE BIA Social Sciences Accounting Continue	NCE (AC	COUNTIN			
					Copyr	ight WAeUP G	roup 2006;

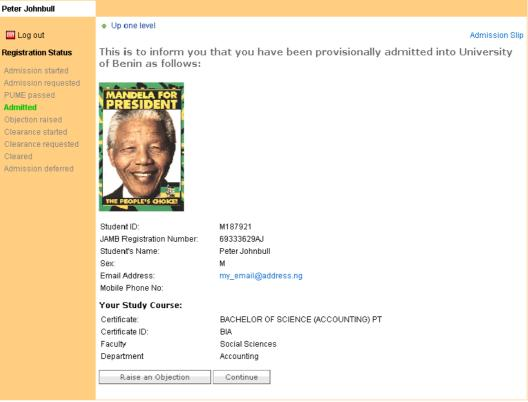
- 10. Your admission status is shown. Print the Admission Slip. Note: Write down or even try to memorize your Student ID which has been assigned by the portal. This ID serves as your user name for future access to the portal (see section 'Portal Access' below).
- 11. To view all application data (including Application PIN which serves as password for future access to the portal) go to 'My Study' and click 'Application Data'.
- 12. If you are admitted but disagree to the Study Course proposed, click "Raise an Objection". A message form will show up where you can communicate the reason for your objection. Your registration status has changed from 'Admitted' to 'Objection raised'. If you change your mind, you can always continue with the clearance process unless the deadline is not exceeded.

			Home	My Study	My Accommodation	Prospectus	Support
Peter Johnbull							
🔤 Log out	✤ Up one level					Admi	ssion Slip
Registration Status	You raised an obje	ction, please expla	in wh	y!			
Admission started Admission requested PUME passed Admitted Objection raised Clearance started Clearance requested Cleared Admission deferred	Full Name: Email: Reason: Continue	Peter Johnbull my_email@address.ng Submit				▲ ▼	
					Convi	iaht \A(AeUP G	iroun 2006

- 13. Click "Continue" if you agree to the Study Course proposed.
- 14. Upload your scanned passport-sized photograph. The image file will be automatically resized by the portal. However, it's recommended to keep the file size as small as possible to save upload time. Click "Save & Continue".


			Home	My Study	My Accommodation	Prospectus	Support
Peter Johnbull							
🔤 Log out	✤ Up one level						
Registration Status	Update your Applicatio	on Data!					
Admission started Admission requested PUME passed Admitted Objection raised Clearance started	JAMB Registration Number: Access Code: Application Date: Email Address: Mobile Phone No: Name:	69333629AJ APP-1-9621459704 2006-11-16 14:09 my_email@address	.ng				
Clearance requested Cleared	Sex: Mode of Entry:	М					
Admission deferred	JAMB State: First Choice Course of Study: Second Choice Course of Study	Bayelsa bia Ind. Chemistry					
	Passport Picture: ?	○ None ⓒ Change			Durchsuchen]	
	Save & Continue				Capy	ight WAeUP G	roup 2006

- 15. The Clearance PIN form shows up (see next chapter).
- 16. You can also view your admission data again (including passport picture) by clicking on the 'Admitted' link in the registration status box on the left plane



Copyright WAeUP Group 2006

and print your Admission Slip.



17. Click "Continue" twice to return to the Clearance PIN form.

NEW STUDENT: CLEARANCE PROCEDURE

1. Carefully enter your APP Access Code: Enter the batch number first and then the 10-digit PIN.

	Home My Study My Accommodation Prospectus Support
Peter Johnbull	
🔤 Log out	Start Clearance!
Registration Status	Access Code: CLR- 1 - 3054022424
Admission started Admission requested PUME passed Admitted Objection raised Clearance started Clearance requested Cleared Admission deferred	Start
	Copyright WAeUP Group 2006

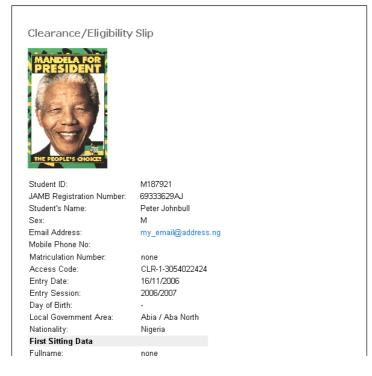
- 2. Click "Start".
- 3. Carefully enter all applicable information fields and upload scanned documents accordingly.

			Home	My Study	My Accommodation	Prospectus	Support
Peter Johnbull							
	 Up one level 						
🔤 Log out	Fill Your Clearance/Eligibil	lity Form!					
Registration Status							
Admission started	Matriculation Number:						
Admission requested	Access Code:	CLR-1-3054022	424				
PUME passed	Entry Date:	16/11/2006					
Admitted	Entry Session:	2006/2007					
Objection raised	Day of Birth:						
Clearance started	Local Government Area:	Abia / Aba Nor	 th	[•		
Clearance requested Cleared	Nationality:	Nigeria			-		
Admission deferred	First Sitting Data						
	Fuliname: ?]		
	Exam Number:]		
	Exam Date:				-		
	Exam Type:	None	•				
	Results:	Subject			Grade		
		None			▼ None	 Add/M 	lodify
	Scan of First Sitting Result:	Maximal size: 97	6.56 Kb.				
		None					
		O Change			Durchsuche	n	
	Second Sitting Data						
	Fuliname: ?]		
	Exam Number:]		
	Evam Nato:						

.....

Referee Letter:	Maximal size: 976.56 Kb. ⓒ None	
	O Change	Durchsuchen
Credential:	Maximal size: 976.56 Kb. None	
		Durchsuchen
Statutory Declaration of Good Conduct:	Maximal size: 976.56 Kb. One	
	O Change	Durchsuchen
Age Declaration:	Maximal size: 976.56 Kb. None	
		Durchsuchen
Accepted by Institution:	Maximal size: 976.56 Kb.	
	None	
Former UNIBEN Student:	C Change C C Yes C No	Durchsuchen
Former Matric/RegNo:		
Deferment of Admission: ?	C Yes € No	
qualifications which I claim to have ob	this check box that, if it is discovered at any time tained, I will be expelled from the University and s f I have upgraded my previous qualifications or p	shall not be re-admitted for the
Save & Return later	Save & Submit	
		Copyright WAeUP Group 2006

- 4. Click 'Save & Return Later" to upload and buffer the entered data. We recommend to repeat saving as often as possible to split up the amount of data to be uploaded.
- 5. Tick the agreement field at the bottom of the form and click "Save & Submit" when all documents are uploaded.
- 6. Print your Clearance/Eligibility Slip.



7. Log out.

NEW STUDENT: PORTAL ACCESS AND ACCOMMODATION BOOKING

If you want to take a break of have been kicked out due to technical problems, you can always return to the registration process by logging into the portal with your Student ID and original Application PIN which serves as password. You can find the Student ID on your Admission Slip.

- 1. Using your preferred browser, open http://uniben.waeup.org
- 2. On the left pane of the welcome page, click "Student Login".
- 3. Enter your unique Student ID and your password which is the 10-digit number of your Application Scratch Card in the space provided.
- 4. Click on "Login" and browse the various sections.

	Home My Study My Accommodation Prospectus	Support
Peter Johnbull		
🔤 Log out	Academic Section	
Registration Status Admission started Admission requested PUME passed Admitted Objection raised Clearance started Clearance requested Cleared Admission deferred	Office for University of Benin Industrial Training and Graded Reports Scheme Faculty of Agriculture Faculty of Arts Faculty of Dentistry Faculty of Education Faculty of Education Faculty of General Studies Institute of Education Institute of Public Admin Faculty of Law Faculty of Medicine Faculty of Pharmacy Faculty of Social Sciences	UBITS AGR ART DEN EDU ENG GST INE INP LAW MED PHA SSC
	Faculty of Life Sciences School of Basic Medical Sciences	LSC BMS
	Faculty of Physical Sciences	PSC

- Copyright WAeUP Group 2006
- 5. If you are having problems using the system you can submit the support form. The contact details are already filled.

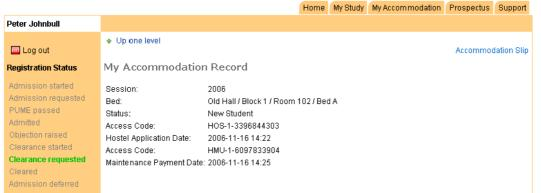
- 6. If you are cleared you can proceed with accommodation booking. Buy your Accommodation Scratch Card at a designated center.
- 7. Click on the 'My Accommodation' tab.
- 8. Select your status (= New student) and enter the Access Code of your HOS Scratch Card.

	Home My Study My Accommodation Prospectus Support
Peter Johnbull	
End Status	Book Your Accommodation!
Admission started Admission requested PUME passed Admitted	Status: New Student Access Code: HO8- D- 3396844303 Book
Admitted Objection raised Clearance started Clearance requested Cleared Admission deferred	Instructions : • Buy a Hostel Application Scratch Card. • Enter the PIN above. • Print the Hostel Allocation Slip.
	Copyright WAeUP Group 2006

- 9. Click "Book".
- 10. The next form shows your Hostel Application Data and the bed which has been reserved for you.
- 11. Print your Hostel Allocation Slip.
- 12. The Hostel Application Data do also reveal the scratch card type needed for paying the maintenance fee. Buy the required scratch card and enter the Access Code in the field provided.

			Home	My Study	My Accommodation	Prospectus	Support	
Peter Johnbull								
Example 2 Constant Status	Accommodation Slip Pay Your Accommodation Maintainance Fee!							
Admission started Admission requested PUME passed Admitted Objection raised Clearance started	Session: Bed: Status: Access Code: Hostel Application Date Access Code:	2006 Old Hall / Block 1 / Roc New Student HOS-1-3396844303 : 2006-11-16 14:22 HMU-1 - 6097833						
Clearance requested Cleared Admission deferred	 Enter the PIN abo 	tainance Scratch Card (ve. aintenance Receipt.	Code: HMU) for	1000.0 Na	iras			
					Сору	right WAeUP G	roup 2006	

13. Click "Save"



Copyright WAeUP Group 2006

and print the combined Hostel Allocation Slip / Maintenance Receipt.

